## Imaging stars with a known exoplanet

## Originated 2019 June 26

In Chapter 3 of his book 'Exoplanet Observing for Amateurs', Bruce Gary describes a project which might be of interest - Bright Transiting Exoplanets (BTEs) – which he defines as host stars brighter than mag 14.

Using the Exoplanet Transit Database Transit predictions website you can obtain data, including magnitude and magnitude drop, for future transits for your location. Figure 1 shows an example of this for the location 0° longitude and 52° latitude. Predictions are given for the date of access, in this case 2019 June 8 as highlighted, but predictions for a range of dates can be entered in the two boxes on the line 'User defined time span'. HAT-P-22b is one of the brightest and is also circumpolar which is a great advantage as it can be imaged all year. However, this star may be a little too bright as it is good practice to pick comparison stars of similar magnitude and there are none in the field of view shown in Figure 2. Also there appears to be an adjacent star in the 11 o'clock position which will make aperture photometry less easy.

) Not secure	var2.	astro.cz/E	TD/predictions.ph	np?delka=0	)&submi	t=subm	it&sirka	=52	२ ☆	U 🏲 🍾
gle										📙 Other
Observers	comm	nunity   H	ow to contribute KEPLER predict				ita   Tra	nsit predictions		ETD - Exoplane
Your ELONGITUD	• •		0° - 360° 90° - 0°90° sub	mit						
<u>Available p</u>	redict	ions: (U1	r evening date)						🖪 Like P	age
28, 29, 30, 2019-07- 01 User defined tim	l, 02, ( <u>ne span</u> :	03, 04, 05 From: YYY		YYYY-MM-D	D	Show	, 22, 23		Be the first	t of your friends to like
									- Deed	TUR AL
OBJECT		BEGIN (UT/h,A)	CENTER (DD.MM. UT/h,A)	END (UT/h,A)	D (min)	V (MAG)	DEPTH (MAG)	Elements Coords	ale V	NA CHARLES
OBJECT TrES-5 b	Cyg					(MAG)				
		(UT/h,A) 21:05	(DD.MM. UT/h,A) 08.06. 22:01	(UT/h,A)	(min)	(MAG)	(MAG)	Coords 55443.25153+1.4822446*E RA: 20 20 53		ETD - Exoplanet Transit Database about a month ago
TrES-5 b	Cyg	(UT/h,A) 21:05 43°,NE 21:04	(DD.MM. UT/h,A) 08.06. 22:01 49°,NE 08.06. 23:02	(UT/h,A) 22:57 56°,NE 0:59	(min) 111.312	(MAG) 13.7	(MAG) 0.0215	Coords 55443.25153+1.4822446*E RA: 20 20 53 DE: +59 26 55 57095.68572+1.4811235*E RA: 20 31 26.35	Greetin	Transit Database about a month ago gs from exoplanet i in Helsinki, Finland
TrES-5 b KELT-9 b	Cyg Vir	(UT/h,A) 21:05 43°,NE 21:04 29°,NE 22:36	(DD.MM. UT/h,A) 08.06. 22:01 49°,NE 08.06. 23:02 46°,E 08.06. 23:30	(UT/h,A) 22:57 56°,NE 0:59 63°,E 0:25	(min) 111.312 234.95	(MAG) 13.7 7.55 13.3	(MAG) 0.0215 0.0073	Coords 55443.25153+1.4822446*E   RA: 20 20 33 DE: +99 20 55   S7095.68572+1.4811235*E RA: 20 31 26.35   DE: +39 56 19.77 55624.26679+1.3371182*E   RA: 13 50 37.41 37.41	Greetin	about a month ago
TrES-5 b KELT-9 b Qatar-2 b	Cyg Vir	(UT/h,A) 21:05 43°,NE 21:04 29°,NE 22:36 28°,SW 21:32 23°,NE 23:26	(DD.MM. UT/h,A) 08.06.22:01 49°,NE 08.06.23:02 46°,E 08.06.23:02 23°,SW 09.06.0:36	(UT/h,A) 22:57 56°,NE 0:59 63°,E 0:25 16°,SW 3:40	(min) 111.312 234.95 108.6	(MAG) 13.7 7.55 13.3	(MAG) 0.0215 0.0073 0.0374	Coords 55443.25153+1.4822464*E   55243.25153+1.4822464*E 5202033   521-452.55 57065.68572+1.4811235*E   527065.68572+1.4811235*E 527085.68572+1.4811235*E   527.35.63 527085.68572+1.4811235*E   527.35.64 52701123*E   527.35.64 527045   527.35.77 5553.46679+1.3371182*E   527.35.77 5564.4677243*E   5581.37584-4.457243*E 55813.7584-4.457243*E	Greetin meeting where E widely.	Transit Database ' about a month ago gs from exoplanet in Helsinki, Finland TD was discussed statistics:
TrES-5 b KELT-9 b Qatar-2 b HAT-P-40 b	Cyg Vir Lac Cam	(UT/h,A) 21:05 43°,NE 21:04 29°,NE 22:36 28°,SW 21:32 23°,NE 23:26	(DD.MM. UT/h,A) 08.06.22:01 49°,NE 08.06.23:02 46°,E 08.06.23:30 23°,5W 09.06.0:36 46°,E 09.06.0:53	(UT/h,A) 22:57 56°,NE 0:59 63°,E 0:25 16°,SW 3:40 74°,E 2:19	(min) 111.312 234.95 108.6 368.21	(MAG) 13.7 7.55 13.3 11.699	(MAG) 0.0215 0.0073 0.0374 0.0070	Coords 55443.25153+1.4822464*E   55443.25153+1.4822464*E 52023   502:+532.655 57095.68572+1.4811235*E   57095.68572+1.4811235*E 52025   5630.36679+1.3371182*E 841.305741   5643.26679+1.3371182*E 581.37291+4.457243*E   841.2220.2000 784.22220000   5581.3.7581+4.457243*E 58422.72664-3.1915289*E   841.0423.2727.664-3.1915289*E 54864.7664+3.1915289*E	Greetin meeting where E widely.	Transit Database about a month ago gs from exoplanet in Helsinki, Finland TD was discussed statistics: 9)

Figure 1. Exoplanet Transit Database predictions

For a finder chart and a list of transits, Figure 2, click on the Object name – in this example Kelt-16b.

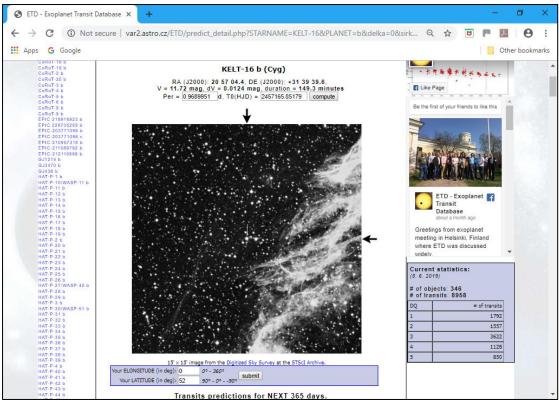


Figure 2. Finder chart for Kelt-16b

Figure 3 shows a wider field view using Stellarium (the only planetarium program I have found which displays exoplanet data).

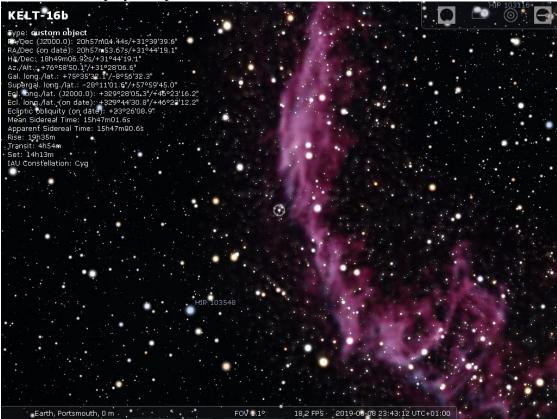


Figure 3. Wider field of view using Stellarium

Selecting any particular object from the list on the left of the page leads to a list of previous observations against which you can compare your results. Scroll down the page, Figure 4, and you will see an example obtained by Anael Wunsche.

Google					ELT-16&PLAN							
ь												Other
5		1			1 1	1		1 1				
	-140 10 160	310	46 EPOCH		760 910 2018, 39 records	106	50	1210 13	20 I Building J			
ь 0 b										_		
1 b	HJD mid (2400000 +) 58402.2866		O-C (d) -0.0029	D (min) 147.8 +/- 2.9	Depth (mmag) 13.3 +/- 0.7	band	DQ 3	LC	Author & REFERENCE Veli-Pekka Hentunen	-	changed 2018-12	
5 b 39 6 b	+/- 0.00085	12/6	-0.0029	147.8 4/- 2.9	13.3 +/- 0.7	1	° .	mana	TRESCA	1	2018-12	
7 b A b 38	58397,44808	1271	0.0035	146.5 +/- 3.9	19.2 +/- 1.3	R	3		F. Lomoz	+	2018-12	-11
b A b	+/- 0.00117		0.00000	140.5 .7 5.5	15.2 17 1.5	ľ	۲ <b>۰</b>	North Car	TRESCA		2010 12	
b 27	58397,43948	1271	-0.0051	141.4 +/- 3.2	17.4 +/- 1.2	Clear	3		F. Lomoz	╈	2018-12	-11
b 57	+/- 0.00092						[ <sup>-</sup>		TRESCA			
b 10 c 36		1240	-0.0021	165.5 +/- 1.5	26.6 +/- 1.1	Clear	1		Anael Wunsche	*	2018-12	-11
11 c 11 d	+/- 0.00038							~~~~~	TRESCA			
11 e 35		1239	-0.0035	151.2 +/- 2.8	12.9 +/- 0.7	Clear	3		Yves Jongen	*	2018-12	-11
11 g	+/- 0.00085							A start of the	TRESCA			
12 b 14 b 34	58365.46563 +/- 0.00095	1238	-0.0021	140.3 +/- 3.1	10.4 +/- 0.6	Clear	3	-	Yves Jongen TRESCA	*	2018-12	-11
15 b 16A b								All and a second	TREBUA			
16B b 33 17 b	58335.42656 +/- 0.00134	1207	-0.0023	144.6 +/- 4.4	18 +/- 1.4	Clear	3	alter a stranger	David Molina TRESCA	*	2018-12	-11
18 d								**.C/44				
19 b 32	58335.42469 +/- 0.00148	1207	-0.0042	148.8 +/- 4.8	15.9 +/- 1.7	Clear	3	man and a star	Yves Jongen TRESCA		2018-12	2-11
20 d 20 c 4 b 31			0.0012		14.8 +/- 0.9	-						
4 b 31 448 b	58334.46112 +/- 0.00092	1206	0.0012	139.1 +/- 2.9	14.8 +/- 0.9	Clear	3	Section and the second	lionel rousselot TRESCA	I^	2018-12	-11
5 b 6 b 30	58334.4585	1205	-0.0014	150.5 +/- 5.6	9.1 +/- 1	Clear	4		David Molina	*	2018-12	-11
7 b 8 b	+/- 0.00175		0.0014	150.5 .7 5.0	J	Ciesi	r -	the part of the second	TRESCA	Ľ		
9 b 9 c 29	58333,48306	1205	-0.0078	150.3 +/- 3	12.6 +/- 0.7	Clear	3		David Molina	*	2018-12	-11
35 b	+/- 0.00094				1	1	[ <sup>-</sup>	man and	TRESCA			
96 b 04 b 28		1204	-0.0005	153.3 +/- 5.3	15.9 +/- 1.9	R	3		F. Lomoz	+	2018-12	-11
28 b	+/- 0.00142							-	TRESCA			
-TR3 b 27	58332.51522	1204	-0.0067	143.2 +/- 4.3	15.2 +/- 1	Clear	3	a	F. Lomoz		2018-12	-11
a-2 b FR-10 b	+/- 0.00122							1000	TRESCA			
R-111 b 26	58303.45072 +/- 0.00131	1174	-0.0013	160 +/- 4.1	16 +/- 1.7	Clear	3	Sauce States	Manfred Raetz TRESCA		2018-12	-11
FR-132 b												
TR-182 b 25	58303.449 +/- 0.00082	1174	-0.0030	150.1 +/- 2.8	14.5 +/- 0.6	Clear	3		F. Lomoz TRESCA		2018-12	2-11
FR-211 b FR-56 b												

Figure 4. Observations of Kelt-16b

Selecting 'TRESCA' brings up a transit light curve and further details – Figure 5.

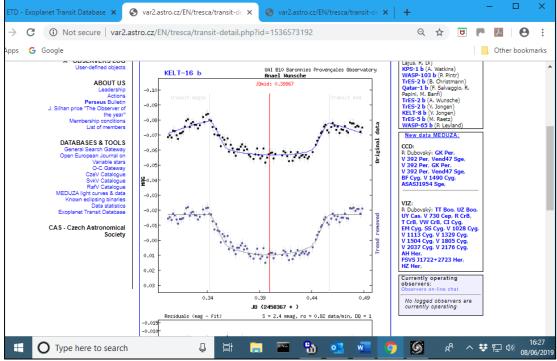


Figure 5. Transit light-curve for Kelt-16b

At this point, to avoid duplication on the website, one should refer to the 'Exoplanet Transit Imaging and analysis Process' by Mark Salisbury starting at paragraph 5.0 (or from the beginning for an introduction and additional information on target selection).

To produce a light curve from your observations AstroImageJ is recommended and there are guides to this on the Guides/Tutorials.

It is good practice to make ones results available to the wider astronomical world. Submitting observations to the BAA Photometry Database and the Exoplanet Transit Database (ETD) is covered in section 7.0 of Mark's process. Links to the BAA Photometry Database and relevant guides are listed on the Guides/Tutorials page in the section Other guides and tutorials.